

Online Player Registration Instructions for Blue Sombrero

- 1. Go to your Region's Blue Sombrero portal. www.aysoregion118.com
- 2. Click on "Register Now" in the top right hand corner of the site.



3. Complete the "Create New Account" section on the Login screen. Then click "Create Account".

	considered registere order at checkout!	ed until you
First Nam	e	
Last Name	1	
Email Add	ress	
Create Us	ername	
Password		
Confirm P	assword	
	Create Account!	\triangleright
	ave an account? <u>Sigr</u> our <u>Username</u> or <u>Pa</u>	

Page **1** of **10**



4. Complete the Primary Parent/Guardian Information section. If you wish to add a Secondary Parent/Guardian to the account (to be cc'd on all Program related emails), click the "+Add Secondary Account Holder" button and enter their information in the Secondary Parent/Guardian Information section. If not, click "Continue."

Primary Parent/Guardian Information				
	Sanrio Kitty Email: Sanriogenal.com Username: Sanrio-Kitty			
Gen	der* FEMALE *			
First Na	me* Samin			
Last Na	ma ^a			
Select y relationship to y participar	your			
Email Addr	ess* [
Userna	me'			
Addr	ess"			
a (0 2 🛅 🖨 🧕 🖄 💻 🖻			

5. Select the type of registration that best describes your situation.



Page 2 of 10



6. Complete the Add New Participant section. Please be sure your child's birth date is set correctly. Click "Continue."

\langle	Add New Participant:		Θ
	Is the participant	the same as the primary account holder?	
	Upfood Photo	Hello Kitty	
	Gender*	FEMALE	¥
	First Name*	Hello	
	Middle Name	1	
	Last Name*	Kitty	
	Suffix	Select Suffix	¥
	Nickname		
_	B. (B. 4)		

7. You will see the aviable programs listed for your player.Click on "+**Register**" and then click "**Continue**"

Programs Available for	Hello Kitty	
0	Activity Type: Soccer	Θ
1	\$0.00	+ REGISTER

Page **3** of **10**



8. Complete the Program Information section. Click "Continue."

Program Information	needed for Hell	o Kitty		
Emergency Contact First Name*	Sanrio			
Emergency Contact Last Name*	Kitty			
Emergency Contact Phone number*	808	223	1234	
1 2017 Fall Core	U12-G (10-11	years old) He	lo Kitty 🕘	\odot
Mailing Address			60 Characters Remai	ning
Mailing City				
MailingState	Select State			•
Mailing ZIP				

NOTE RE WAIVERS:

Please be sure to click on the 2 boxes after the words "I accept the waiver." These waivers are regarding Authorization, Disclaimer, Assumption of Risk and Waiver and Consent Agreements.

YSO Membership	The AYSO Membership Fee is non-refundable and non-transferabl
Fee Information	Membership is required for each Membership Year (8/1 - 7/31)
	before a member may participate in any AYSO program or event.
	This fee entitles the member to all benefits for that membership
	year.
	AYSO Annual Membership benefits include:
	* Membership Card
	* Annual subscription to the Play Soccer magazine
	* Newsletters
	* Soccer Accident Insurance
	* Special offers and discounts
	* Access to the AYSO Player website channel

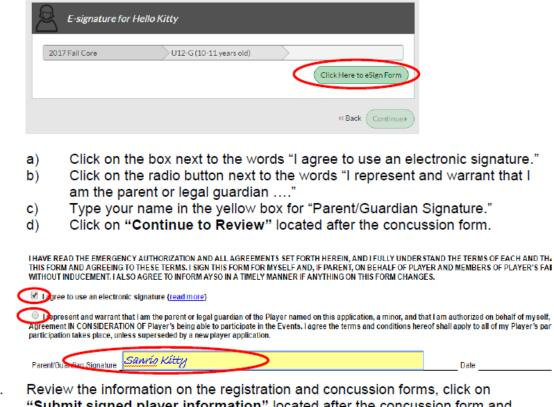
l accept the waiver* 🛛 🗹

Please Note the that AYSO Membership fee of \$17.50 is non-refundable.

Page **4** of **10**



9. Click on "Click Here to eSign Form."



 Review the information on the registration and concussion forms, click on "Submit signed player information" located after the concussion form and then click "Continue."



If you are going to Volunteer please follow the next steps 11-15. If you are not volunteering please skip to step 16.



11. Complete the Volunteer Selection page. DO NOT SELECT MORE THAN ONE VOLUNTEER POSITION AT THIS TIME. Additional volunteer roles can be added at a later time after registration is complete. Select the Volunteer position you're interested in, and you will be prompted to complete information about the volunteer position. If you do not wish to volunteer, click on the box next to the words "I do not wish to volunteer at this time" and click "Continue."

The followin	g positions are available		
	17 Fall Core ello is registered here!	U12-G (10-11 years old)	0 0
Q	Assistant Coach		0 SIGN UP
Q	Head Coach		
Q	Picture Day		0 SIGN UP
Q	Referee		0 SIGN UP
Q	Registration		0 SIGN UP
			0
		rdo not wish to v	volunteer at this time

12. Select the name of the volunteer and click "Continue."



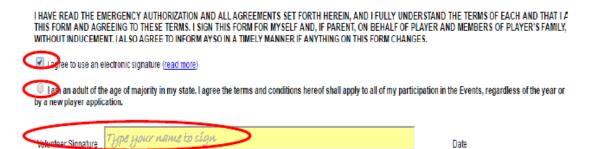
13. Complete the Additional Position Information section and click "Continue."

Page 6 of 10

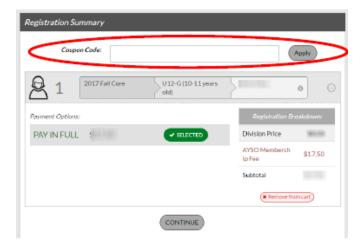


14. Click on "Click Here to eSign Form."

- a) Click on the box next to the words "I agree to use an electronic signature."
- b) Click on the radio button next to the words "I am an adult of the age of majority in my state"
- c) Type your name in the yellow box for "Volunteer Signature."
- d) Click on "Continue to Review."



- 15. Review the information on the volunteer form, click on **"Submit signed** volunteer application" and then click **"Continue."**
- 16. The last screen is the Checkout Screen.
 - a) Review your **Registration Summary**. You will see the Region Division Fee and the AYSO Membership Fee as separate line items and then a subtotal.



Note: If your Region offers scholarship you can apply the coupon code on this screen

Page **7** of **10**



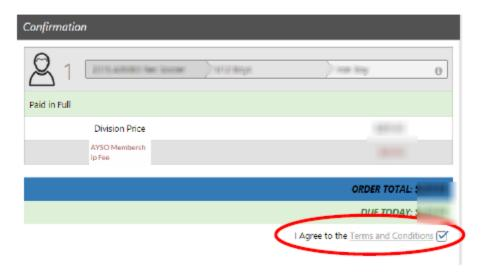
b)

Enter payment information and click "Continue."

Payment Information					
Payment Method*	Credit Card 🛞 Check 🥪 😽				
Card Number*	4111111111111				
Expiration Date*	January * 2017 *				
Security Code*	123 What's this ?				
Is the billing address?	ess same as the primary account holder's				
First Name*	Tony				
Last Name*	Stark				
Address 1*	112 Krog St				
Address 2					
City, State"	Atlanta Georgia •				
Zip*	30307				
	CONTINUE				

c)

Please read the **Terms and Conditions**. Click on the radio button next to the words "I Agree to the Terms and Conditions" and click "**Continue**."



Page 8 of 10



17. Submit your order by clicking on "Complete Order."



18. You will see a **Registration Order Summary** page. You will also receive a confirmation email, detailing your registration.

🙎 1 📖		0
Description	Price	Balance Amount
Division Price		\$0.00
Yeah		
		ORDER TOTAL
		Payment Amount:
	Order Detail	
Order Number		
Name		
Address	10000	
City/State/Zip:	10000	

f Share Tweet My Account

Page 9 of 10



- 19. You have completed the online registration process.
- 20. Print 1 copy of your child's registration and concussion forms. To print your child's forms, click on "My Account."



21. Click on "View/Print Form."

Participa	ants:	\overline{igodot}
	D.O.B: Email Address: AYSO ID:	No Programs Available
10.07 79.0	Frank State	View/Print Form

If you do need further assistance please call the Blue Sombrero Support Center at <u>866-258-3303</u>. Or you can also send an email <u>support@bluesombrero.com</u>.